



ZHEJIANG CFMOTO POWER CO., LTD.

No. 116, Wuzhou Road, Yuhang Economic Development Zone Hangzhou 311100, Zhejiang Province.

Tel: 86-571-89265799

Email: export@cfmoto.com/media@cfmoto.com

© Global.cfmoto.com

Facebook: CFMOTO_Official

Instagram: cfmoto_world

YouTube: CFMOTO

Copyright Zhejiang CFMOTO Power co., Ltd. 2021. All rights reserved. Photos are for illustrative purposes only. The vehicle configuration may be subject to change due to local laws and regulations in different countries and regions. Vehicle specifications are subject to change without notice. Imagery may not reflect most current product specifications. CFMOTO reserves the right to make improvements and/or design changes without any obligation to modify previously sold, assembled or fabricated equipment.



250SR	—— 05	700CL-X SPORT	—— 19
300SR	—— 07	PAPIO	—— 21
400GT	—— 09	150NK	—— 23
650GT	11	250NK/300NK	—— 25
650MT	—— 13	400NK/650NK	—— 27
800MT	—— 15	SPECS	—— 29
700CL-X Heritage	—— 17		



Sit up-roll off the throttle-squeeze the brakes-downshift-bend the legs-shift your weight-hang off the side-throttle out... Ease into the seat of the CFMOTO 250SR Envision the track Every turn and every movement is in clear focus The 250SR springs to life Quick-revving power awakens my senses Speed stirs my adrenaline Power pulses through the engine and the frame, working with me as one The track flows beneath me and obeys my every command Power, passion, control and victory You think it's just a race I think it's the ultimate game.

PLAYTOWN



Length x Width x Height: 2010 x 750 x 1080 mm

Wheelbase: 1360 mm

Fuel Capacity: 12 L

Displacement: 249 cc

Engine Type: Single-cylinder, liquid-cooled, DOHC, 4 valves

Turquoise Blue

Nebula Black

Nebula White

Lava Orange



The single-cylinder, liquid-cooled, 292.4cc DOHC engine produces 20.5kW at 8750rpm and 25.0N⋅m at 7000rpm. Quick-revving power and strong torque provide the sporting performance you crave, with a remarkably smooth delivery that provides an exhilarating ride both on the track and on the street.

Turquoise Blue

Lava Orange

Nebula White

Length x Width x Height: 2010 x 750 x 1080 mm

Wheelbase: 1360 mm

Fuel Capacity: 12 L

Displacement: 292.4 cc

Engine Type: Single-cylinder, liquid-cooled, DOHC, 4 valves

PLAYTOWIN



Length x Width x Height: 2100 x 784 x 1300 mm

Wheelbase: 1415 mm

Fuel Capacity: 19 L

Displacement: 400 cc

Engine Type: 2-cylinder inline, 4-stroke, liquid-cooled

Athens Blue

Nebula White



From the urban jungle to rural landscapes, the 400GT provides agile performance and a comfortable ride. The precision tuned frame provides the right amount of flex for optimum performance.





Nebula Black

Nebula White

When a sporting performance meets modern practicality When elegant design aesthetics are injected into a touring bike Rules go out the window, average is left behind A 650GT is born

Twist the throttle Feel the steady rush of power Shift into gear and ignite your senses Leave the world behind

Lose yourself in the acceleration and find yourself in the journey.





650MT is a multifunctional bike based on the mature and stable CFMOTO 650cc engine platform, with streamlined designed, and sufficient travel feature for multi-terrain traveling. Equipped with light weighted fork, upside down front shock absorber and BOSCH EFI system, 650MT is a bike that is not only excellent in handling but also a safe and loyal friend while travelling on the way.

.....

Length x Width x Height: 2180 x 835 x 1332 mm

Nebula White

Athens Blue

Wheelbase: 1425 mm

Fuel Capacity: 18 L

Displacement: 649cc

Engine Type: 2-cylinder inline, 4-stroke, liquid-cooled, DOHC



GO WITH THE FLOW



Get away from the hustle and bustle of the city, go to places off the beaten track, feel the moment and immerse yourself in the free. The 800MT has strong power and huge capability when facing the long-distance ride. Equipped with world-class DOHC liquid-cooled 799cc twin-cylinder engine. The multifunctional touring designing and supreme riding precision, coupled with KYB suspension and cornering ABS, 800MT makes the riding with safety and stability possible. With its selectable riding modes and a 19L large-capacity fuel tank, it will satisfy your desire to embark on more challenging routes.





Length x Width x Height: 2100 x 860 x 1150 mm

Wheelbase: 1435 mm

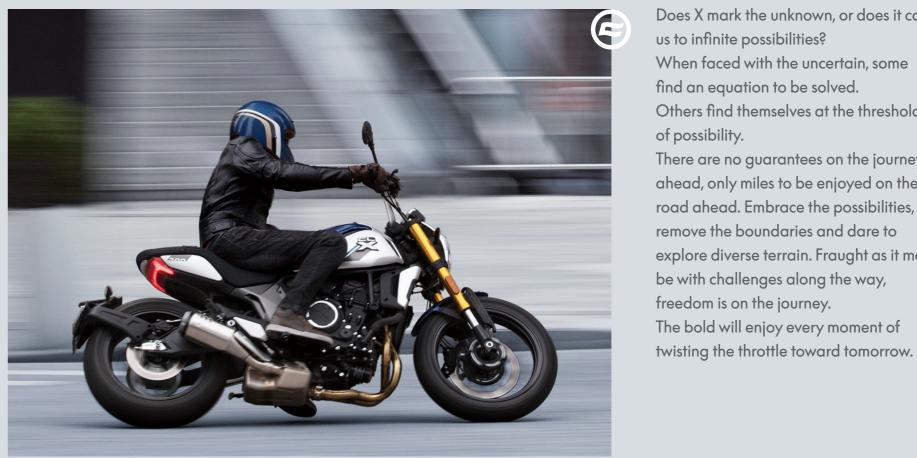
Fuel Capacity: 13.5 L

Displacement: 693 cc

Engine Type: 2-cylinder inline, liquid-cooled







Does X mark the unknown, or does it call us to infinite possibilities? When faced with the uncertain, some find an equation to be solved. Others find themselves at the threshold of possibility. There are no guarantees on the journey ahead, only miles to be enjoyed on the road ahead. Embrace the possibilities, remove the boundaries and dare to explore diverse terrain. Fraught as it may be with challenges along the way, freedom is on the journey.



ength x Width x Height: 2096 x 790 x 1130 mm

Wheelbase: 1435 mm

Fuel Capacity: 13.5 L

Displacement: 693 ca

Engine Type: 2-cylinder inline, liquid-cooled

Nebula White

Velocity Grey



700CL-XSPORI

The 700CL-X SPORT is a sharp alterna-





GIRS-3R

Length x Width x Height: 1724 x 750 x 995 mm

Wheelbase: 1214 mm

Fuel Capacity: 7 L

Displacement: 126 cc

Engine Type: Single cylinder, 4-stroke, air cooled, verticle

Lemon Green

Nebula White

Galaxy Grey

Approachable and friendly
Potent power in a small package
Excellent cornering capability
Responsive and nimble
Define your own style, set your own pace on the ST PAPIO, a fresh perspective on two wheels.



Length x Width x Height: 2025 x 770 x 1070 mm

Wheelbase: 1360 mm Fuel Capacity: 10 L


Displacement: 149.5 cc

Engine Type: Single-cylinder, 4-stroke, liquid-cooled, vertical


Turquoise Blue

Matte Titanium Grey

Experience more on the upgraded 150NK featuring Continental anti-lock braking systems (ABS) designed to help drivers retain steering control by preventing wheels from locking up during an episode of heavy braking.



Start your street riding passion here. Ride stress-free and relaxed through the streets with the 300NK/250NK and chase the rhythm of your heart!





Length x Width x Height: 1990 x 780 x 1070 mm

Wheelbase: 1360 mm Fuel Capacity: 12.5 L

Displacement: 292 cc / 249 cc

Engine Type: Single-cylinder, 4-stroke, liquid-cooled, vertical

Athens Blue

Nebula Black



Length x Width x Height: 2114 x 830 x 1100 mm

Wheelbase: 1415 mm

Fuel Capacity: 17 L

Displacement: 400 cc

Engine Type: 2-cylinder inline, 4-stroke, liquid-cooled, DOHC

Nebula Black

Nebula White





Length x Width x Height: 2115 x 830 x 1105 mm

Fuel Capacity: 17 L

Displacement: 649 cc

Engine Type: 2-cylinder inline, 4-stroke, liquid-cooled, DOHC



Nebula White

Athens Blue















250SR Length x Width x Height 2010 × 750 × 1080 mm Wheelbase 1360 mm Seat Height 780 mm **Fuel Capacity** 12 L Curb Weight 165 kg

Engine Single-cylinder, liquid-cooled, DOHC, 4 vales

NON-EURO V

3.0 × 17 MT 3.75 × 17 MT

Mono Suspension, centre alligned

110 / 46 mm(shock travel)

Single-piston Floating Caliper

Ø292 mm Single disck,

Ø220 mm Single disc,

ABS(Continental)

4-piston Caliper

Displacement 249.2 cc Bore x Stroke 72 × 61.2 mm Max Power 19.5 kW / 9200 rpm Max Torque 22 N·m / 7250 rpm Compression Ratio 11.3 : 1

Clutch Type Wet, Multi-plate, Slipper Clutch

Rim (Front/Rear)

EMISSION

Front Tyre 110/70 R17 140/60 R17 Rear Tyre Ø37 Telescopic upside down, Front Suspension Hydraulic damping

Rear Suspension Front/Rear Suspension Stroke

Rear Brake

ABS&CBS

Front Brake

Headlight LED (low beam always-on)

Tail Light LED Turn Light LED Instrument TFT-Display with Bluetooth connectivity

T-BOX

MY21 Nebula Black, Nebula White, Turquoise Blue, Lava Orange

300SR

2010 × 750 × 1080 mm 1360 mm 780 mm 12 L 165 kg

Single-cylinder, liquid-cooled, DOHC, 4 vales

292.4 cc 78 × 61.2 mm 20.5 kW / 8750 rpm 25.0 N·m / 7000 rpm 11:1

Wet, Multi-plate, Slipper Clutch EURO V

3.0 × 17 MT 3.75 × 17 MT 110/70 R17

140/60 R17 Ø37 Telescopic upside down,

Hydraulic damping

Mono Suspension, centre alligned 110 / 46 mm(shock travel)

4-piston Caliper Ø220 mm Single disc, Single-piston Floating Caliper

ABS(Continental)

Ø292 mm Single disck,

LED (low beam always-on)

LED LED

TFT-Display with Bluetooth connectivity

Nebula Black, Nebula White,

Turquoise Blue, Lava Orange

400GT

2100 × 784 × 1300 mm

1415 mm 795 mm 19 L 211 kg

400 cc

11.1:1

2-cylinder inline, 4-stroke, liquid-cooled

68.4 × 54.5 mm 31.5 kW / 9250 rpm 36.5 N·m / 7500 rpm

Wet, Multi-plate EURO IV

3.5 × 17 MT 4.5 × 17 MT 120/70 ZR17 CST

160/60 ZR17 CST Upright Suspension

Offset Rear Suspension (preload and damping adjustable)

122.7 / 45 mm(shock travel) Dual Disc, J.Juan Double-piston Caliper

Single Disc, J.Juan Single-piston Caliper ABS(Continental)

LED (low beam always-on)

LED LED TFT-Display

Nebula White, Athens Blue

650GT

2100 × 930 × 1340 mm 1415 mm

795 mm 19 L 226 kg

2-cylinder inline, 4-stroke, liquid-cooled

649.3 cc 83 × 60 mm 41.5 kW / 8250 rpm 54.4 N·m / 7000 rpm 11.3:1

Wet, Multi-plate EURO V

3.50 × 17 MT 4.50 × 17 MT 120/70 ZR17 Pirelli 160/60 ZR17 Pirelli KYB Upright Front Suspension

KYB Offset Rear Suspension 120 / 45 mm(shock travel) Dual Disc, J. Juan Double-piston Caliper Single Disc, J. Juan Single-piston Caliper

ABS(Continental) LED (low beam always-on)

LED TFT-Display

LED

Nebula White, Nebula Black

650MT

2180 × 835 × 1332 mm 1425 mm

820 / 840 mm(optional) 18 L

218 kg

2-cylinder inline, 4-stroke, liquid-cooled, DOHC

649.3 cc 83 × 60 mm 41.5 kW / 8250 rpm 54.4 N·m / 7000 rpm Wet, Multi-plate

Wet, Multi-plate, Slipper Clutch

EURO V

3.5 × 17 MT 4.5 × 17 MT 120/70 ZR17 M/C Pirelli GT 160/60 ZR17 M/C Pirelli GT

USD Front Suspension Offset Rear Suspension

140 / 45 mm(shock travel)

Dual Disc. J. Juan Double-piston Caliper Single Disc, J. Juan

Single-piston Caliper ABS(Continental)

LED (low beam always-on)

LED LCD

LED

Nebula White, Athens Blue

800MT Touring / Sport

2234 × 853 × 1277 mm

1531 mm 825 mm 19 litre 231 kg

2-Cylinder inline, Liquid-cooled, DOHC, Eight Valves

88 × 65.7 mm 67 kW / 9250 rpm 75 N·m / 8000 rpm

799 cc

12.7:1

Wet, Multi-plate, Slipper Clutch

EURO V

Aluminium Alloy Rim. Front 19". Rear 17".

110/80 ZR19. MAXXIS 150/70 ZR17, MAXXIS

KYB upside down.Damping adjustable.

Damping adjustable

160mm / 150mm (shock travel) Ø320mm Double-disc, J. Juan radial mount brake caliper

Ø260mm Single-disc, J. Juan caliper

ABS. Cornering ABS

LED (low beam always-on) LED

LED 5" TFT-Display

Touring: Midnight Blue. Sport: Midnight Blue. Nebula Black. 700CL-X Heritage

2100 × 860 × 1150 mm

1435 mm 800 mm

13.5 L 193 kg

2-cylinder inline, 4-stroke, liquid-cooled, DOHC

693 cc

83×64 mm 55 kW / 8500 rpm

68 N·m / 7000 rpm

11.6:1

EURO V

Slipper Clutch

3.0 × 18 MT 5.5 × 17 MT

MT 60 RS 110/80 R18(Pirelli) MT 60 RS 180/55 R17(Pirelli)

USD Fork, damping adjustable

Rear Cantilever Suspension, preload & damping adjustable

150 / 150 mm(shock travel) Radial Mount Brake Caliper.

Floating Brake Caliper, Ø260mm single disc

ABS(Continental)

Ø320mm single disc

Auto LED light LED

LED

LCD

Midnight Blue, Galaxy Grey







Single-cylinder, 4-stroke, liquid-cooled, vertical

150NK

1360 mm

775 mm

142 kg

149.5 cc

10.5:1

57 × 58.6 mm

Cable Clutch

NON-EURO V

9.2 kW / 8250 rpm

11.5 N·m / 6500 rpm

10 L

2025 × 770 × 1070 mm







Length x Width x Height Wheelbase Seat Height **Fuel Capacity**

Curb Weight Engine

Displacement Bore x Stroke Max Power Max Torque Compression Ratio

Clutch Type

EMISSION

Front Tyre Rear Tyre Front Suspension

Rear Suspension Front/Rear Suspension Stroke Front Brake

Rear Brake

ABS&CBS

Headlight Tail Light Turn Light Instrument T-BOX

MY21

700CL-X Sport

13 L

693

2096 × 790 × 1130 mm 1724 × 750 × 995 mm 1435 mm 1214 mm 795 mm 775 mm 7 L 205 kg 114 kg

2-cylinder inline, 4-stroke, liquid-cooled DOHC

83×64 mm 55 kW / 8500 rpm 68 N·m / 7000 rpm 11.6 : 1 9.0:1

Wet, Multi-plate, Slipper Clutch EURO V

Rim (Front/Rear) 3.5 × 17 MT 5.5 × 17 MT

180/55 ZR17, MAXXIS MA-ST2

Ø41 KYB upside down.

Preload, compression, rebound adjustable 150 / 150 mm(shock travel)

Ø300mm Double-disc, Brembo Stylema caliper

Ø260mm Single-disc, Brembo dual-piston caliper

Nebula White. Velocity Grey.

ABS

Auto LED light Halogen LED LED LED LED LCD LCD

> Nebula White, Lemon Green Galaxy Grey

ST PAPIO

Single cylinder, 4-stroke, Air cooled, Verticle

57 × 49.4 mm 7.0 kW / 8500 rpm 8.3 N·m / 6500 rpm

Wet, Multi-plate NON-EURO V

126 cc

2.75 × 12 MT 3.5 × 12 MT

120/70 ZR17, MAXXIS MA-ST2 120/70-12 130/70-12

USD Front Suspension

Mono Suspension, centre alligned 109 / 34 mm(shock travel)

Single-disc, Double-piston Caliper

Single-disc, Single-piston Caliper

Turquoise Blue, Matte Titanium Grey

250NK

1990 × 780 × 1070 mm

1360 mm 795 mm 12.5 L 158 kg

Single-cylinder, 4-stroke, liquid-cooled, vertical

249 cc 72 × 61.2 mm 19.5 kW / 9200 rpm 22 N·m / 7250 rpm 11.3:1 Wet, Multi-plate

NON-EURO V

3.5 × 17 MT 4.0 × 17 MT

110/70 R17 M/C CST S1

140/60 R17 M/C CST S1

USD Front Suspension

120 / 46 mm(shock travel)

Single-disc,

Single-disc,

LED

LED

5" TFT-Display

4-piston Caliper

Single-piston Caliper

ABS(Continental)

Mono Suspension, centre alligned

2.5 × 17 MT 3.5 × 17 MT 100/80-17 M/C ZC RUBBER 130/70-17 M/C ZC RUBBER USD Front Suspension

Mono Suspension, centre alligned 115 / 115 mm(shock travel)

Single-disc, 4-piston Caliper Single-disc, Single-piston Caliper

ABS

LED

LED

LCD

Halogen (low beam always-on)

Athens Blue, Nebula Black

LED (low beam always-on)

300NK

1990 × 780 × 1070 mm 1360 mm

795 mm 12.5 L

151 kg

11:1

EURO V

Single-cylinder, 4-stroke, liquid-cooled, vertical

292 cc 78 × 61.2 mm 20.5 kW / 8750 rpm 25.0 N·m / 7000 rpm

Wet, Multi-plate, Slipper Clutch

3.5 × 17 MT 4.0 × 17 MT 110/70 R17 M/C CST S1 140/60 R17 M/C CST S1 **USD Front Suspension**

Mono Suspension, centre alligned 120 / 46 mm(shock travel)

Single-disc, 4-piston Caliper Single-disc,

Single-piston Caliper ABS(Continental)

> LED (low beam always-on) LED

LED 5" TFT-Display

Athens Blue, Nebula Black

400NK

2114 × 750 × 1100 mm 1415 mm

780 mm 17 L 206 kg

2-cylinder inline, 4-stroke, liquid-cooled, DOHC

400 cc 68.4 × 54.5 mm 29.5 kW / 9500 rpm 32 N·m / 7750 rpm 11.1 : 1

Wet, Multi-plate EURO IV

3.5 × 17 MT 4.5 × 17 MT 120/70ZR17M/C CST 160/60ZR17M/C CST Upright Suspension

Offset Rear Suspension (preload and damping adjustable)

112 / 45 mm(shock travel) Ø300 mm Dual Disc. J. Juan Double-piston Caliper Ø240 mm Single Disc, J. Juan Single-piston Caliper ABS(Continental)

LED (low beam always-on)

LED LED LCD

Nebula White. Athens Blue

650NK

2114 × 750 × 1100 mm

1415 mm 780 mm 17 L

206 kg

2-cylinder inline, 4-stroke, liquid-cooled, DOHC

649 cc 83 × 60 mm 41.5 kW / 8250 rpm 54.4 N·m / 7000 rpm

11.3:1

Wet, Multi-plate, Slipper Clutch

EURO V

3.5 × 17 MT 4.5 × 17 MT 120/70 ZR17 M/C, Pirelli GT 160/60 ZR17 M/C, Pirelli GT

KYB Upright Front Suspention

KYB Offset Rear Suspension

120 / 45 mm(shock travel) Ø300 mm Dual-disk, J. Juan Double-piston Caliper

Ø240 mm Single-disk, J. Juan Single-piston Caliper ABS(Continental)

LED (low beam always-on) LED

LED

5" TFT-Display

Nebula White, Athens Blue